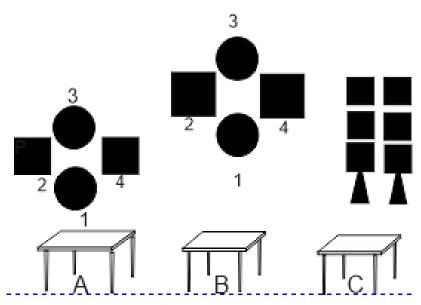
Stage 1

10 Rifle Staged Safely10 Pistol Holstered2+ S/G Staged Safely



Firearms in any order. Sass Default. Must use all 3 positions.

Pistol/Rifle same instructions.

Nevada Sweep the top 3 targets, either direction

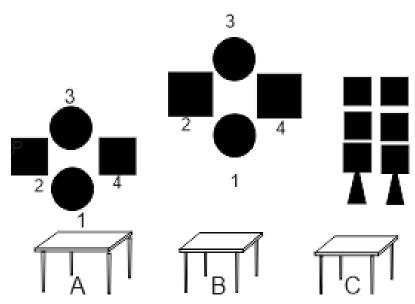
Alternating and starting with P1 or P4

Example: 1, 2, 1, 3, 1, 4, 1, 3, 1, 2. or 1, 4, 1, 3, 1, 2, 1, 3, 1, 4.

S/G 2+ any order until all down.

STAGE 2

10 Rifle Staged Safely10 Pistol Holstered2+ S/G Staged Safely

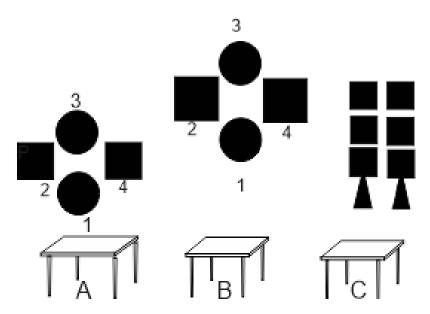


Firearms in any order. Sass Default. Must use all 3 positions Pistol/Rifle same instructions.

Alternate 5 rounds on the square targets then alternate 5 rounds on the circle targets. S/G 2+ any order until all down.

STAGE 3

10 Rifle Staged Safely10 Pistol Holstered2+ S/G Staged Safely



Firearms in any order. Sass Default. Pistol/Rifle same instructions.

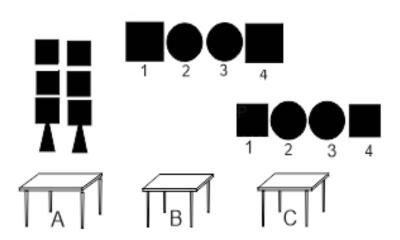
Must use all 3 positions

Shot a circular pattern for 5 rounds then shoot another circular pattern in the opposite direction for 5 rounds. Dirty sweep is okay.

S/G 2+ any order until all down.

STAGE 4

10 Rifle Staged Safely10 Pistol Holstered2+ S/G Staged Safely



Firearms in any order. Sass Default. Pistol/Rifle same instructions.

Must use all 3 positions

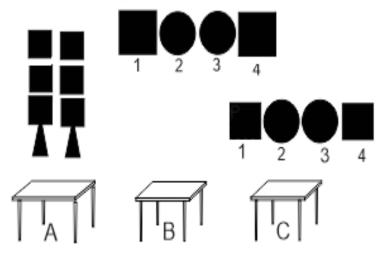
Badger Sweep – either direction.

Example: 1, 2, 3, 4, 1, 2, 3, 1, 2, 1 or 4, 3, 2, 1, 4, 3, 2, 4, 3, 4

S/G 2+ any order until all down.

STAGE 5

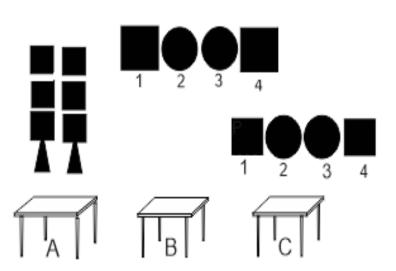
10 Rifle Staged Safely10 Pistol Holstered2+ S/G Staged Safely



Firearms in any order. Sass Default. Pistol/Rifle same instructions. Must use all 3 positions
Alternate 5 on the squares targets and 5 on the circular targets
S/G 2+ any order until all down.

STAGE 6

10 Rifle Staged Safely10 Pistol Holstered2+ S/G Staged Safely



Firearms in any order. Sass Default.

Must use all 3 positions

Reverse Lawrence Welk - From either direction.

Example: 1, 1, 1, 1, 1, 2, 2, 2, 3, 3, 4. or 4, 4, 4, 4, 3, 3, 3, 2, 2, 1.

S/G 2+ any order until all down.